Grain Marketing Strategies for 2018

Examining 2018 Grain Sales Strategies

Home, Kansas – February 14, 2018

DANIEL O'BRIEN EXTENSION AGRICULTURAL ECONOMIST

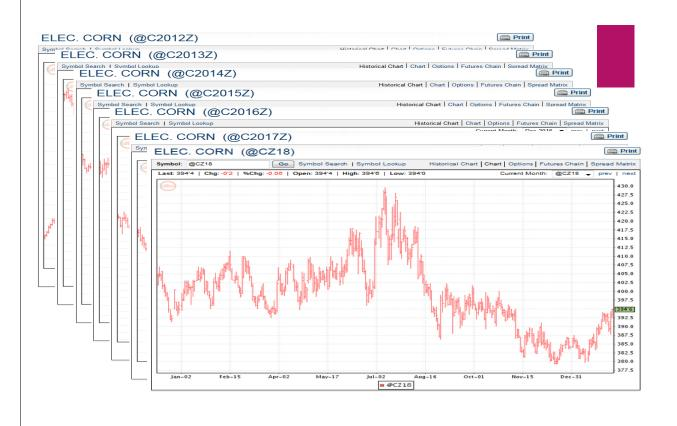
KANSAS STATE

Department of Agricultural Economics

Corn Markets







ELEC. CORN (Jul 2018) [10 Minute Delay]

Refresh 2

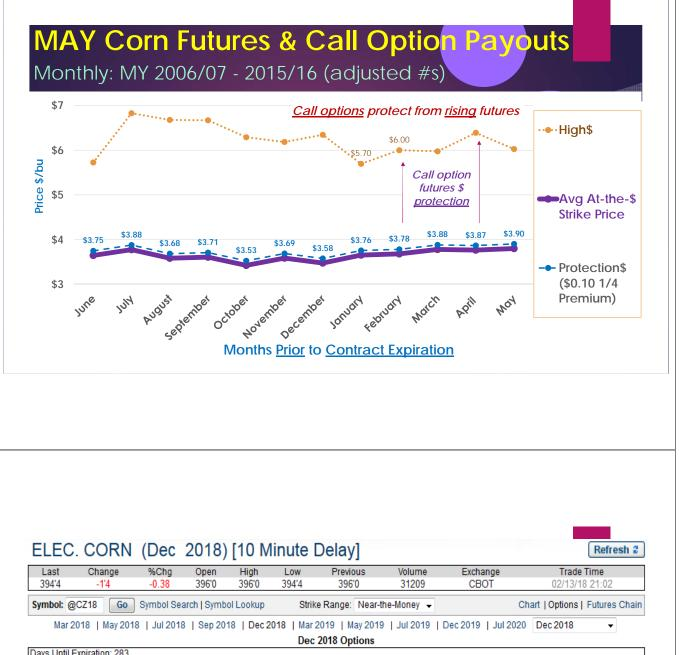
		`	/ 5							
Last	Change	%Chg	Open	High	Low	Previous	Volume	Exchange	Trade	Time
380'6	-1'2	-0.33	382'0	382'0	380'2	382'0	57507	CBOT	02/13/1	8 22:12
Symbol: (@CN18 Go	Symbol Sea	arch Symbo	l Lookup	Strike	e Range: Near-t	he-Money 👻		Chart Options	Futures Chain

Jul	2018	Options
-----	------	---------

Days	SUntil Expiration:	129															
			0	alls								F	Puts				
	Symbol	Price	Chg	Open	High	Low	Volume	Open Int	Strike	Symbol	Price	Chg	Open	High	Low	Volume	Open Int
	@CN18C3300	52'0	-0'4	52'0	52'0	52'0	2	250	3300	@CN18P3300	0'6s	0'1				40	6491
	@CN18C3400	43'2s	-0'3	43'5	43'5	43'5	105	175	3400	@CN18P3400	1'3s	0'1				108	5535
	@CN18C3500	34'5s	-0'3				0	671	3500	@CN18P3500	2'6s	0'1	2'4	2'6	2'4	419	11235
	@CN18C3600	27'2s	-0'2	28'2	28'2	28'2	9	5855	3600	@CN18P3600	5'3s	0'2	5'1	5'4	5'1	112	13205
	@CN18C3700	21'4s	-0'1	21'3	22'3	21'3	681	16932	3700	@CN18P3700	9'6	0'2	9'6	9'6	9'6	309	14460
	@CN18C3800	16'5	-0'3	16'5	16'5	16'5	717	25722	3800	@CN18P3800	15'0s	0'4	14'4	15'1	14'2	816	10573
	@CN18C3900	13'0	-0'3	13'2	13'2	13'0	2833	10996	3900	@CN18P3900	21'3s	0'4	21'0	21'0	20'6	858	4124
2	@CN18C4000	10'0	-0'4	10'4	10'4	10'0	2742	22726	4000	@CN18P4000	28'3s	0'4	27'7	27'7	27'7	15	2738
	@CN18C4100	8'2s	0'0	8'1	8'6	8'1	119	9257	4100	@CN18P4100	36'1s	0'4	35'3	35'3	35'3	10	1685
2	@CN18C4200	6'4s	0'0	6'6	7'0	6'4	603	11571	4200	@CN18P4200	44'3s	0'4				0	844
2	@CN18C4300	5'2s	0'1	5'0	5'4	5'0	176	7683	4300	@CN18P4300	53'0s	0'4				0	238

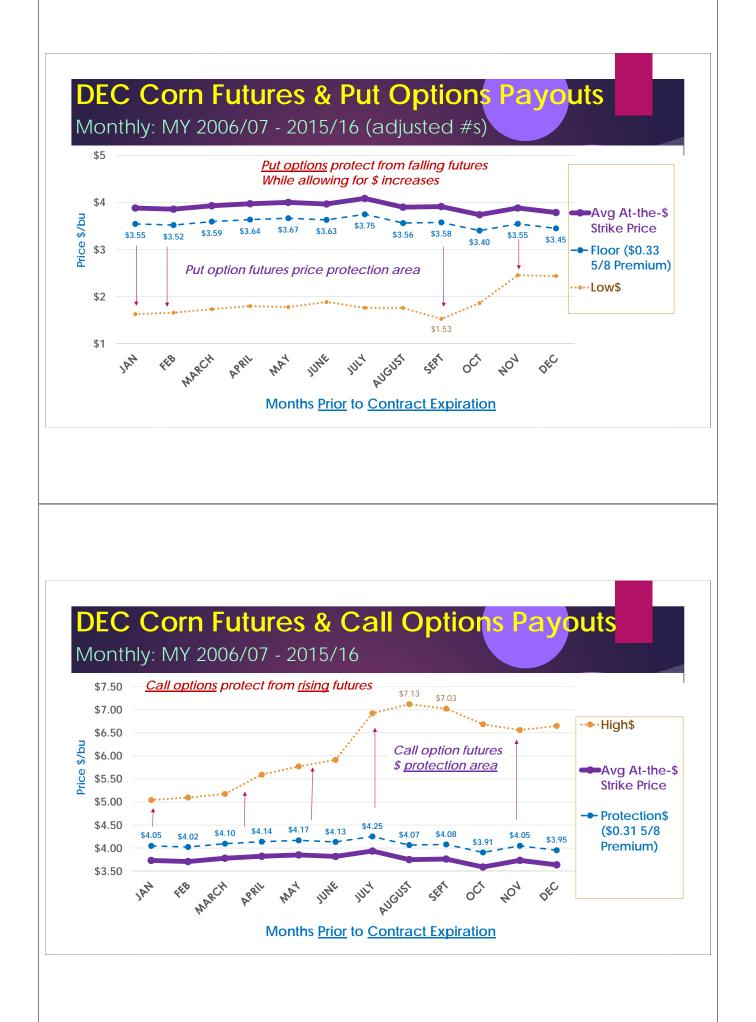
In the money At the money

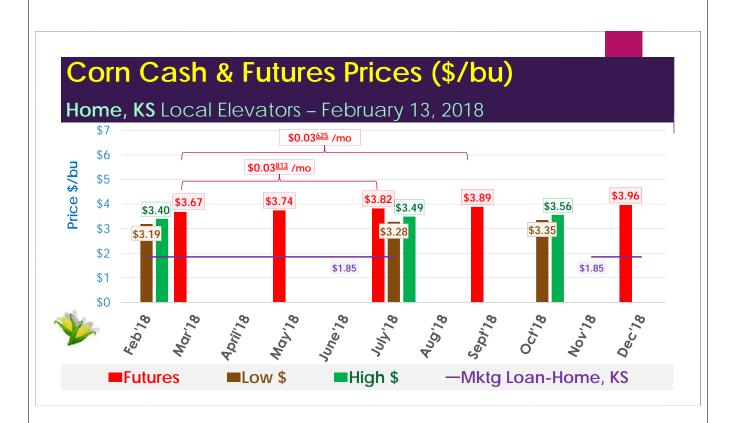
Quotes generated on: Tue, Feb 13, 2018 10:35 PM CST



Days	Until Expiration:	203															
			0	Calls								l	Puts				
	Symbol	Price	Chg	Open	High	Low	Volume	Open Int	Strike	Symbol	Price	Chg	Open	High	Low	Volume	Open Int
2	@CZ18C3400	58'7s	-0'6				0	9	3400	@CZ18P3400	3'3s	0'2				510	6415
	@CZ18C3500	50'7s	-0'6				0	886	3500	@CZ18P3500	5'3s	0'3	5'0	5'2	5'0	16	14769
2	@CZ18C3600	43'7s	-0'4				0	413	3600	@CZ18P3600	8'1	-0'1	8'0	8'1	8'0	506	16472
	@CZ18C3700	37'6s	-0'3	38'0	38'0	38'0	2	1615	3700	@CZ18P3700	12'0s	0'5	11'4	11'4	11'2	558	10779
	@CZ18C3800	32'4s	-0'3				0	3180	3800	@CZ18P3800	16'6	0'1	16'6	16'6	16'6	327	8608
	@CZ18C3900	28'0s	-0'3	28'4	28'4	28'2	67	8499	3900	@CZ18P3900	22'0s	0'4	21'7	22'0	21'4	163	10300
	@CZ18C4000	24'1s	-0'3	23'7	25'0	23'7	308	20820	4000	@CZ18P4000	28'1s	0'5	27'4	28'1	27'2	171	6327
2	@CZ18C4100	20'4	-0'2	20'4	20'4	20'4	67	6815	4100	@CZ18P4100	34'5s	0'5				0	3551
2	@CZ18C4200	17'3	-0'4	17'3	17'3	17'3	114	16497	4200	@CZ18P4200	41'6s	0'6				0	1076
2	@CZ18C4300	15'4s	-0'2	16'0	16'0	15'4	117	10900	4300	@CZ18P4300	49'1s	0'6				0	1621
2	@CZ18C4400	13'4s	-0'1	13'4	14'0	13'4	107	8183	4400	@CZ18P4400	57'0s	0'6				0	5

In the money At the money Quotes generated on: Tue, Feb 13, 2018 10:37 PM CST





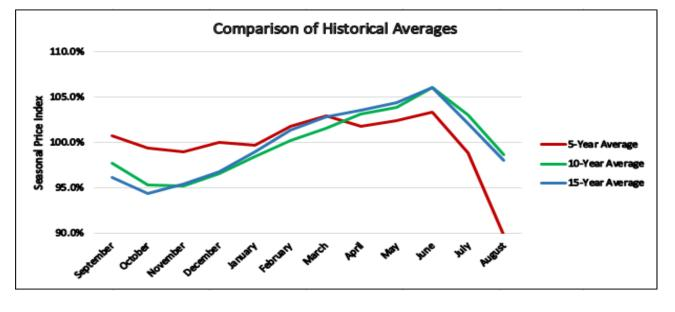
Kansas Corn Seasonal Cash \$ Index

Monthly: Long Term Average & "New Crop" MY 2017/18 Forecast



Kansas Corn Cash Prices

5, 10 & 15 Year Averages



What "Old Crop" Corn Marketing Strategies are Likely to Work Best in 2018?

- For "Old Crop" 2017 Feedgrains
 - On-Farm Storage ⇒ Yes, <u>but</u> not until spring-summer 2018
 - Off-Farm Storage ⇒ Maybe, <u>but</u> will need larger 2018 rallies
 - Storage Hedge / Fwd Contract ⇒ <u>Maybe</u> ⇒ futures have "carry"!
 - Buy Puts or Marketing Loan ⇒ <u>No Mktg Loans</u> (Watch ↓ put costs)
 - Sell Cash & Buy Call Options ⇒ <u>Watch narrower Basis</u> (*Yes* post sales*)

What "<u>New Crop</u>" Corn Marketing Strategies are Likely to Work Best in 2018?

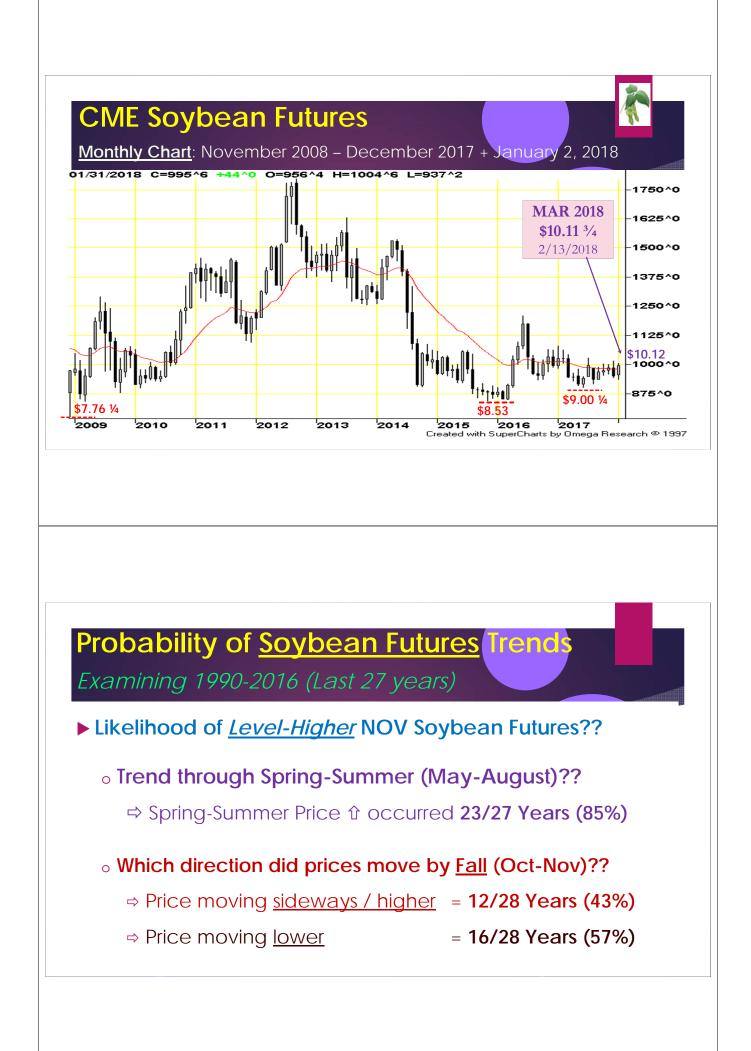
- ► For "New Crop" 2018 Feedgrains
 - Futures Hedge (HTA) ⇒ Yes, <u>but</u> not until spring-summer 2017
 - Forward Contract ⇒ Maybe, *but* watch for better basis bids
 - Buy Puts
 ⇒ Maybe @ spring/summer rallies
 - Marketing Loans ⇒ Be aware of Mktg Loan\$ vs Net Put\$
 - Fwrd Contract + Buy Calls ⇒ No if wide Basis (+ rally protection)

Soybean Markets

Department of Agricultural Economics









ELEC. SOYBEANS (Jul 2018) [10 Minute Delay]

Refresh 2

Ŧ

Last	Change	%Chg	Open	High	Low	Previous	Volume	Exchange	Trade Time
1028'4	-3'4	-0.34	1032'0	1032'0	1026'2	1032'0	71402	CBOT	02/13/18 22:17
Symbol: @SN	118 Go	Symbol Sea	rch Symbol	Lookup	Strike Ra	nge: Near-the-I	Money 👻	Cł	aart Options Futures Chain

Mar 2018 | May 2018 | Jul 2018 | Aug 2018 | Sep 2018 | Nov 2018 | Jan 2019 | Mar 2019 | May 2019 | Nov 2019 Jul 2018 Jul 2018

Jul 2018	Options
----------	---------

Day	s Until Expiration: 1	129															
			C	alls								P	uts				
	Symbol	Price	Chg	Open	High	Low	Volume	Open Int	Strike	Symbol	Price	Chg	Open	High	Low	Volume	Open Int
	@SN18C9200	114'6s	9'5				5	11	9200	@SN18P9200	3'2s	-0'2	3'1	3'4	3'1	109	2004
	@SN18C9400	96'7s	9'2				0	150	9400	@SN18P9400	5'4	0'2	5'4	5'4	5'4	345	2388
	@SN18C9600	80'3s	8'7				0	166	9600	@SN18P9600	8'2	-0'3	8'2	8'2	8'2	359	2827
	@SN18C9800	65'4s	8'0	61'2	64'1	61'0	44	976	9800	@SN18P9800	14'7	1'1	14'7	14'7	14'7	880	3909
	@SN18C10000	52'7s	7'0	50'6	53'1	50'6	540	3393	10000	@SN18P10000	21'0s	-2'7	23'6	23'6	21'6	273	3199
	@SN18C10200	42'4s	6'1	36'7	42'3	36'7	486	2979	10200	@SN18P10200	30'5s	-3'6	32'4	33'1	30'3	655	1375
2	@SN18C10400	32'5	-1'5	32'5	32'5	32'5	2815	3971	10400	@SN18P10400	42'2s	-4'4	46'1	46'5	44'2	47	225
	@SN18C10600	27'5s	4'5	25'0	28'2	25'0	196	2051	10600	@SN18P10600	55'4s	-5'3	60'6	60'6	56'5	11	40
2	@SN18C10800	22'3s	3'7	19'2	23'2	19'2	223	5213	10800	@SN18P10800	70'1s	-6'0				0	3
2	@SN18C11000	18'2s	3'3	14'4	19'1	14'3	499	5645	11000	@SN18P11000	85'7s	-6'5				0	5
2	@SN18C11200	14'7s	2'6	13'0	15'6	13'0	332	1329	11200	@SN18P11200	102'4s	-7'1				0	28

In the money At the money

Quotes generated on: Tue, Feb 13, 2018 10:43 PM CST

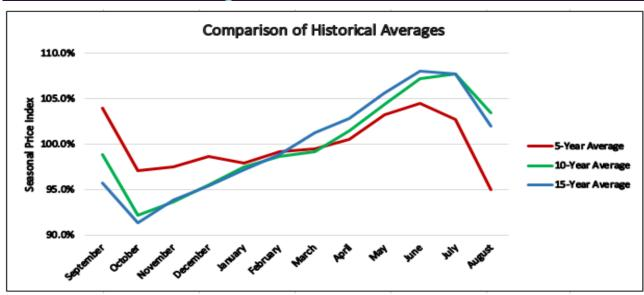
Last	Chang		%Chg		Open	High	Low			vious Volu			ange			rade Tim	
1017'6 Symbol: @:	-1'4		-0.15		1018'0 Symbol L	1018'4	1016 Strik		_	19'2 415 ear-the-Money 🖣	_	CE	BOT	Chart		13/18 22:	
								-		2019 Mar 2019		10 1	Nov 20		lov 201	ns Futu	
Wal 20	io Way	2010	Jui 20	10 1	Aug 2010	1 3ep 2016		2018 C			Widy 20	19 1	1100 20		100 201	0	•
Days Until E	xpiration: 2	255										-					
0	1	Deine		alls	Line Law	Valuese	On an Int	C4-11-2	_	Questial	Drive		outs	Link	1	Valuesa	Onesla
	1bol 8C9200	Price 111'4s	4'3	Open 	High Low	volume 5	Open Int 23		_	Symbol @SX18P9200	Price 13'1s	-0'5	Open 13'0	High 13'7	Low 13'0	Volume 63	Open in 279
	8C9400	97'2s	4'1			0	78			@SX18P9400	18'6	0'0	18'6	18'6	18'6	46	260
-	8C9600	84'5s	4'1			0	389	9600		@SX18P9600	25'7s	-0'7	27'0	27'1	25'7	61	172
@SX1	8C9800	73'3s	3'7	72'4	72'4 72'4	2	969	9800		@SX18P9800	35'0	0'4	35'0	35'0	35'0	42	216
-	C10000	63'4s	3'3	62'5	64'4 61'2			10000	_	@SX18P10000	46'0	1'4	46'0	46'0	46'0	576	466
-	C10200	55'0s	3'1		55'0 51'0			10200		@SX18P10200	55'6s	-1'7	58'2	58'2	56'6	112	77
<u> </u>	C10400 C10600	47'5s 40'0	2'7 -1'1	42'6 39'4	48'0 42'6 40'0 39'4			10400 10600		@SX18P10400 @SX18P10600	68'1s 81'4s	-2'1 -2'3	83'6	83'6	82'4	75 22	62 19
-	C10800	35'5s	2'4		36'4 33'0			10800		@SX18P10800	95'7s	-2'3				0	3
-	C11000	30'2	-0'5	30'2	30'2 30'2	682	9671	11000		@SX18P11000	113'1	2'2	113'1	113'1	113'1	0	:
@SX18	C11200	26'6s	2'1	25'4	27'2 25'3	192	1811	11200		@SX18P11200	126'5s	-2'7				0	
							In the m	noney	At th	ie money							
						οΓ					¢						
	/					tors	- Fel	bru		Price y 13, 20							
Hom \$16	/				leva	tors	- Fel	bru									
Hom \$16	/	S Lc)C2		leva	tors \$0.0	- Fel	bru	ar	y 13, 20	18					¢10.10	
Hom \$16 \$12 \$12	/	\$9.30			leva	tors \$0.0	- Fel	bru	ar		18	510.2	4	5	\$9.20	\$10.19	
Hom \$16	ie, K	\$9.30)C2		leva	tors \$0.0	- Fel	bru	ar \$1	y 13, 20	34				\$9.20	\$10.19	

Kansas Soybean Seasonal Cash \$ Index

Monthly Prices: Long Term Average + "New Crop" MY 2017/18



Kansas Soybean Cash Prices



5, 10 & 15 Year Averages

What "Old Crop" Soybean Marketing Strategies are Likely to Work Best in 2018?

- ► For "Old Crop" 2017 Soybeans
 - **On-Farm Storage** ⇒ Yes, <u>but</u> @ risk to ☆ 2018 So. America crop
 - Off-Farm Storage ⇒ Ditto On-Farm storage *but* at <u>higher costs</u>
 - Storage Hedge / Fwd Contracts ⇒ ≈?? futures are "flat"!
 - Buy Puts or Marketing Loans ⇒ Yes ⇒ Buy Puts (No ⇒ Mktg Loan)
 - Sell Cash & Buy Calls ⇒ Use after cash sales "IF" mkt rallies

What "<u>New Crop</u>" Soybean Marketing Strategies are Likely to Work Best in 2018?

► For "New Crop" 2018 Soybeans

- Futures Hedge ⇒ ??? How much risk of low fall 2018 \$'s?
- Forward Contract ⇒ Ditto, <u>but</u> watch for wide fall '18 basis bids
- Buy Puts ⇒ <u>Yes</u> @ spring/summer rallies
- Marketing Loans ⇒ *Extremely* low Mktg Loan\$ vs Net Put\$s
- Forward Contract + Buy Calls ⇒ Use as <u>post-FC</u> rally protection

