Historical and Projected Kansas Feedlot Net Returns

Glynn Tonsor (<u>atonsor@ksu.edu</u>)
Kansas State University Department of Agricultural Economics – July 2019

This article presents estimated net returns of cattle finishing operations as of July 11, 2019. The calculation and projection process was updated in July of 2012.¹ *This process reflects a cash market situation without price risk management strategies being implemented.* Each month updates are made to reflect the most recent feedlot closeout estimates and to reflect current market conditions.

Close-out Calculations

The most recent *Focus on Feedlots* survey provides information on lots closed out in May of 2019. As shown in figures 1 and 2, steers and heifers were estimated to be sold in May at -\$74.27/hd and -\$67.00/hd, respectively.

Projected Returns

Given the one-month lag in *Focus on Feedlots* survey information, market information is available for June of 2019 but realized animal performance data are not yet available. Currently, the net returns projected for closeouts in June are -\$166.62/hd and -\$157.06/hd for steers and heifers, respectively (tables 1 and 2). Tables 1 and 2 also present projected net returns for closeouts over the next nine months based on forecasts of both animal performance and market prices. Included tables also include the projected and breakeven values for cattle prices and cost of gain which provide further insight into the sensitivity underlying these projections. Producers are encouraged to carefully compare their own costs and prices with those reported here. Finally, historical and breakeven values are provided in chart format revealing trends over time in fed cattle sales prices (figures 3 and 4), cost of gain (figures 5 and 6), and feeder cattle purchase prices (figures 7 and 8).

_

¹ A document describing the specific approach taken in these calculations and projections is available at: http://www.agmanager.info/livestock/marketing/outlook/newsletters/FinishingReturns/default.asp.

Table 1. Projected Values for Finishing Steers in Kansas Feedyards*

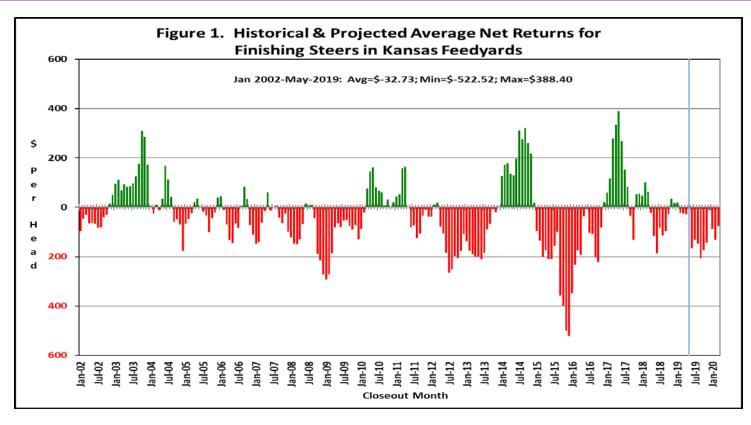
Closeout Mo-Yr	Net Return	FCOG**	Fed Price	Fed Futures	Fed Basis	Feeder Price	Breakeven FCOG**	Breakeven Fed Price	Breakeven Feeder Price
Jun-19	-166.62	88.96	110.52	108.57	1.95	146.67	62.21	122.61	124.60
Jul-19	-132.03	88.56	110.74	107.88	2.86	141.78	66.30	120.46	124.52
Aug-19	-147.14	90.98	110.91	109.33	1.58	141.45	66.75	121.44	122.80
Sep-19	-207.08	93.27	109.64	109.33	0.32	143.02	58.08	124.31	117.87
Oct-19	-173.28	94.43	114.99	113.78	1.22	148.98	66.22	127.29	127.16
Nov-19	-143.50	97.97	115.65	113.78	1.87	144.26	75.62	125.66	126.14
Dec-19	-11.27	100.23	119.32	117.90	1.42	132.48	98.44	120.11	131.07
Jan-20	-87.67	101.06	118.94	117.90	1.04	141.22	87.04	125.23	129.81
Feb-20	-131.35	106.84	120.49	119.85	0.64	143.54	84.57	129.99	126.97
Mar-20	-75.92	106.30	123.62	119.85	3.77	142.71	93.07	129.31	132.74

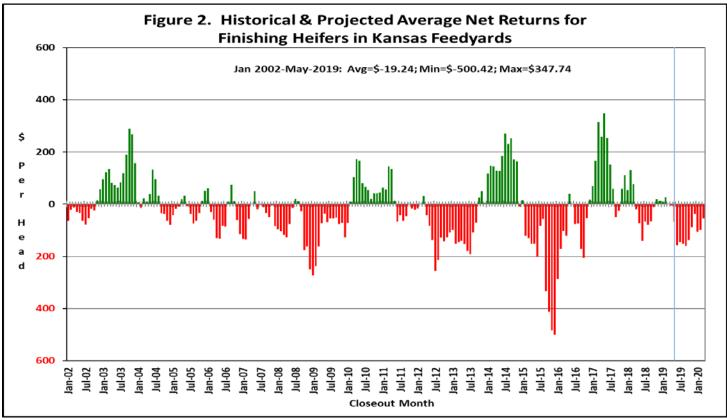
Table 2. Projected Values for Finishing Heifers in Kansas Feedyards*

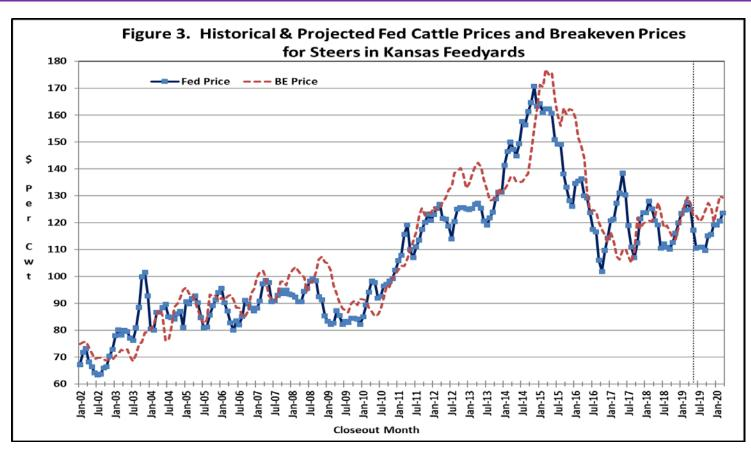
Table 2. Flojected values for Fillishing Heriers in Kansas Feedyards									
Closeout	Net Return	FCOG**	Fed Price	Fed Futures	Fed Basis	Feeder Price	Breakeven	Breakeven	Breakeven
Mo-Yr	Netretain		rea i nee	rearatares	i ca basis	recaer rince	FCOG**	Fed Price	Feeder Price
Jun-19	-157.06	96.32	110.44	108.57	1.87	142.70	68.59	123.23	118.95
Jul-19	-145.12	97.81	110.51	107.88	2.64	137.26	70.25	122.33	116.58
Aug-19	-151.93	101.01	110.61	109.33	1.29	136.55	72.89	122.93	114.64
Sep-19	-160.89	99.39	109.39	109.33	0.07	135.12	68.24	122.26	113.19
Oct-19	-138.09	102.68	114.43	113.78	0.66	138.96	76.18	125.62	119.58
Nov-19	-88.70	104.00	115.16	113.78	1.38	133.01	88.08	122.16	120.51
Dec-19	-37.26	107.17	119.12	117.90	1.22	130.18	100.43	122.05	125.00
Jan-20	-106.03	109.39	118.64	117.90	0.74	137.26	89.86	127.13	122.25
Feb-20	-99.14	112.47	120.14	119.85	0.29	138.12	94.89	128.22	123.14
Mar-20	-54.72	110.84	122.91	119.85	3.06	136.14	100.44	127.37	128.36

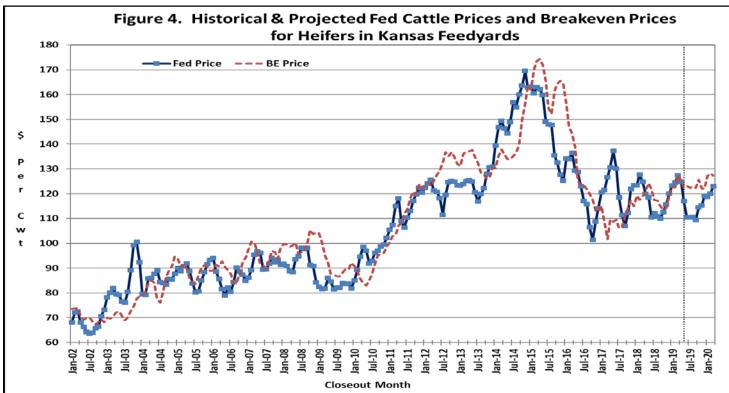
^{*} Net return is \$/head and all other values are \$/cwt.

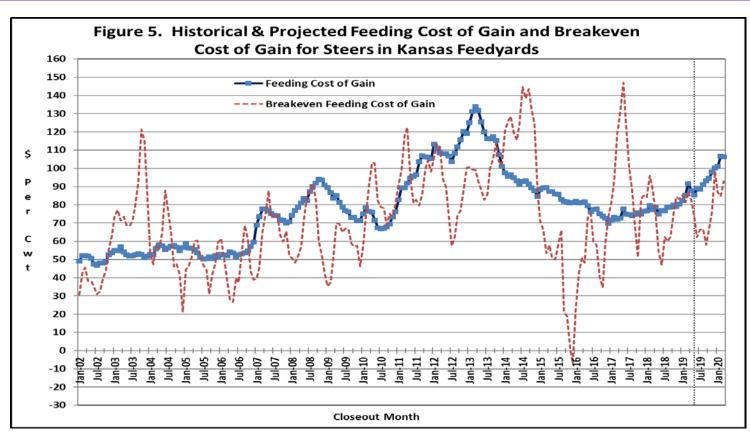
^{**} FCOG = Feeding cost of gain

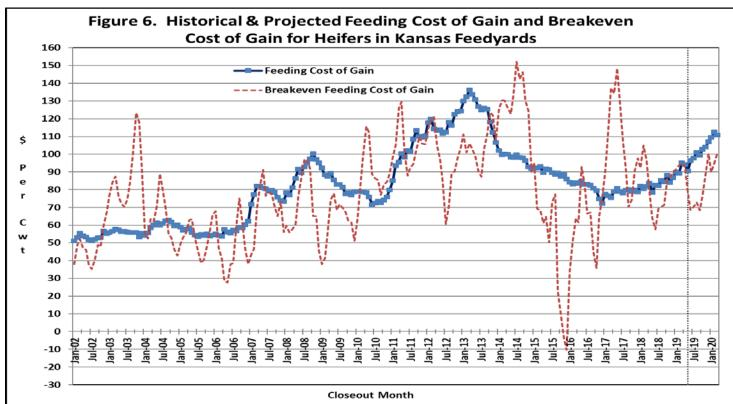


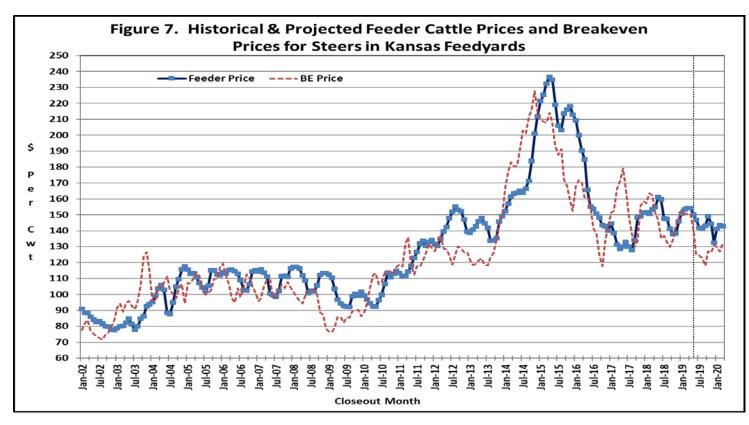


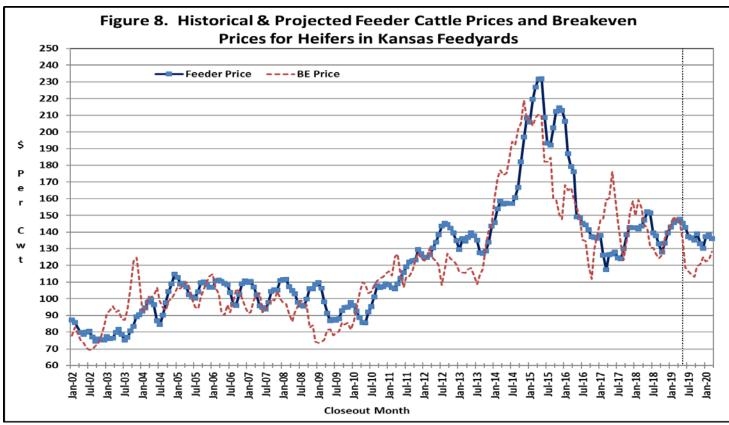












Kansas State University Department Of Agricultural Economics Extension Publication	07/11/2019
	and a familia
View more information about the authors of this publication and other K-State agricultural economics For more information about this publication and others, visit AgManager.info. K-State Agricultural Economics 342 Waters Hall, Manhattan, KS 66506-4011 (785) 532-1504 Copyright 2017 AgManager.info, K-State Department of Agricultural Economics.	