U.S. Swine Survey Insights



Tactical Plan: Gain Empirical Insights on Producer Decision-Making

Glynn T. Tonsor, Dept. of Ag. Economics Kansas State University

Email: gtonsor@ksu.edu Twitter: @TonsorGlynn

This material is partially based upon research with Dr. Lee Schulz (Iowa State University) that is supported by the National Institute of Food and Agriculture, U.S. Department of Agriculture, under award number 2015–69004–23273. All opinions are attributable to the presenter.





Situation Summary

Better alignment of public & private disease efforts needed

Role of gov't policies mainly conceptual in current literature

❖*GAPS*:


- Empirical assessment of producer biosecurity decisionmaking
- 2. Examine how producer expectations impact effort



Empirical Methods

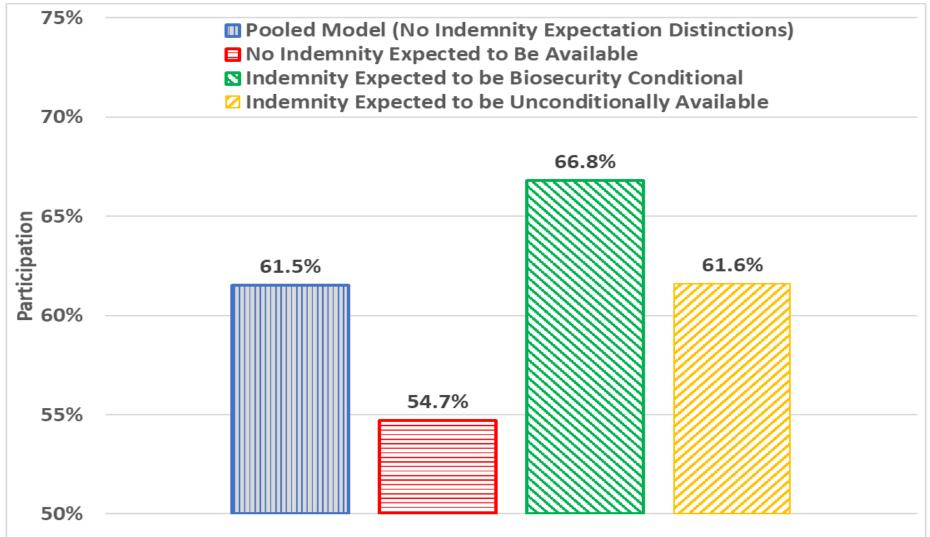
 U.S. survey of swine (hog) producers in March-April 2017

https://store.extension.iastate.edu/product/ Biosecurity-and-Health-Management-by-US-Pork-Producers-2017-Survey-Summary



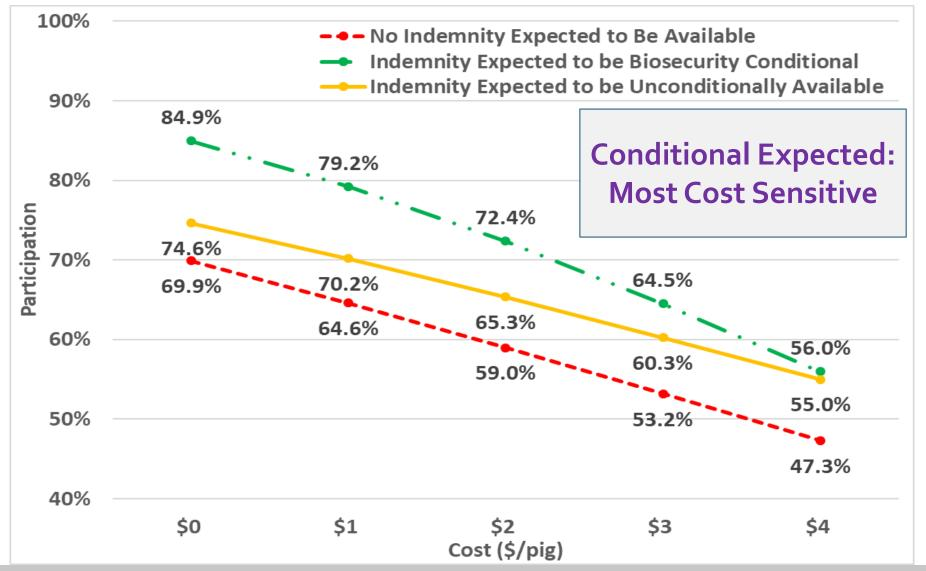


Experimental Findings: Mean Biosecurity Adoption Rates





Experimental Findings: Cost Sensitivity





Take-Home Points!


✓ Clear, biosecurity-conditional indemnity policies hold social value!

✓ Producers are more responsive to cost than risk reductions!

✓ Private market signals can also increase producer effort!



Many other estimates of interest...





Many other estimates of interest...

If a Tier 1 disease outbreak occurred on your operation, how long (number of months) do you think losses would persist?

How many times in the next 100 years do you think a Tier 1 disease outbreak will occur in the U.S. swine industry?

	Number reporting	Percent reporting
0 times	27	9.1%
1 time	70	23.5%
2 times	78	26.2%
3 times	44	14.8%
4 times	23	7.7%
5 times	26	8.7%
6 or more times	30	10.1%
Total	298	100.0%

	Number reporting	Percent reporting
Under 1 month	10	3.4%
1 to 2 months	14	4.8%
3 to 4 months	29	9.9%
5 to 6 months	78	26.6%
7 to 8 months	20	6.8%
9 to 10 months	19	6.5%
11 to 12 months	55	18.8%
13 months or longer	68	23.2%
Total	293	100.0%



More information available at:



This presentation will be available in PDF format at:

http://www.agmanager.info/about/contributors/individual/tonsor.asp

Glynn T. Tonsor

Professor, Dept. of Agricultural Economics, Kansas State University

Email: gtonsor@ksu.edu Twitter: @TonsorGlynn



Behavioral approaches to reducing the impact of livestock pests or disease outbreaks



United States
Department of
Agriculture

National Institute of Food and Agriculture

This material is based upon work that is supported by the National Institute of Food and Agriculture, U.S. Department of Agriculture, under award number 2015-69004-23273. Any opinions, findings, conclusions, or recommendations expressed in this publication are those of the author(s) and do not necessarily reflect the view of the U.S. Department of Agriculture.